

Axial inline fans Tubo-M / Tubo-MZ

Air capacity – up to 1700 m³/h



	L	

- Supply and exhaust ventilation systems installed in various premises.
- Mounting in ventilation systems with low static pressure requiring high air capacity.
- \square Compatible with \varnothing 100 up to 315 mm round air ducts.

Design _

- □ Compact steel casing covered with special polymer coating (**Tubo-M** series) or galvanized steel casing (**Tubo-MZ** series).
- Aluminium impeller.
- ☐ The fan is equipped with a power cord and external terminal block for connection to power mains.

Motor

- □ Single-phase asynchronous external rotor motor with axial impeller.
- Equipped with ball bearings for longer service life.
- Integrated thermal protection with automatic restart.

Speed control

☐ Smooth speed control with an external thyristor controller or step speed control with an external auto transformer (both available upon separate order).

Mounting

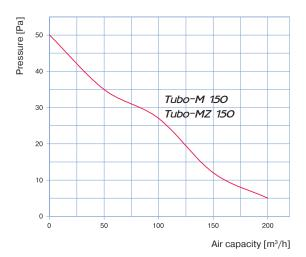
- ☐ Mounting in air duct or directly to the wall in any position with respect to air flow direction in the system.
- □ Power is supplied to the fan through an external terminal box with sealed electric lead-in.
- Wall or ceiling mounting with fixing brackets supplied as a standard.
- □ Polymer coated or galvanized steel reducers are provided for connection of the **Tubo-M** fans with Ø 150 up to 250 mm air ducts. The reducers are not included into delivery list and are available upon separate order.
- $\hfill\Box$ **Tubo-M 315** and **Tubo-MZ 315** with Ø 315 mm air ducts have direct connection.

Specifications _

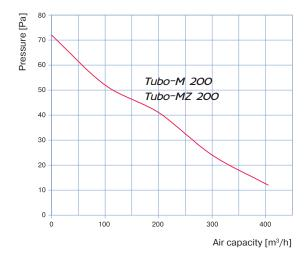
Parameters	Tubo-M 150	Tubo-M 200	Tubo-M 250	Tubo-M 315
. a. a. iid	Tubo-MZ 150	Tubo-MZ 200	Tubo-MZ 250	Tubo-MZ 315
Voltage [V / 50 Hz]	230	230	230	230
Power [W]	36	43	68	110
Current [A]	0.26	0.28	0.48	0.75
Maximum air capacity [m³/h]	200	405	1070	1700
RPM [min ⁻¹]	1300	1300	1300	1300
Sound pressure level at 3 m distance [dBA]	33	32	48	54
Max. operating temperature [°C]	40	40	40	40
Ingress protection rating	IPX4	IPX4	IPX4	IPX4



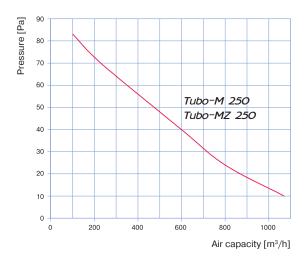
Specifications



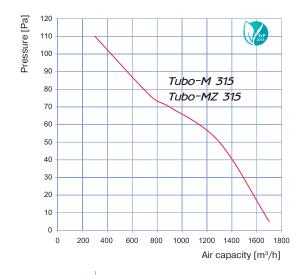
Sound-power level	Octave-frequency band [Hz]									
Country-power level	Gen	63	125	250	500	1000	2000	4000	8000	
LwA to environment [dBA]	46	47	56	45	35	30	31	31	20	



Sound-power level	Octave-frequency band [Hz]								
Country power level	Gen	63	125	250	500	1000	2000	4000	8000
Lus to environment [dBA]	53	55	63	56	44	42	36	30	15



Sound-power level	Octave-frequency band [Hz]									
Godina-power level	Gen	63	125	250	500	1000	2000	4000	8000	
LwA to environment [dBA]	59	61	70	60	43	46	41	34	19	



Sound-power level	Octave-frequency band [n2]									
	Gen	63	125	250	500	1000	2000	4000	8000	
L _{wA} to environment, [dBA]	62	65	67	58	45	51	48	41	30	

Overall dimensions _

Tuno		Dime	Woight [kg]			
Туре	ØD	В	L	L1	L3	Weight [kg]
Tubo-M / Tubo-MZ 150	162	183	220	40	30	2.08
Tubo-M / Tubo-MZ 200	208	228	220	40	30	2.54
Tubo-M / Tubo-MZ 250	262	283	270	55	30	3.97
Tubo-M / Tubo-MZ 315	315	337	278	55	40	4.84

